# ADDENDUM NO. 3 TO CONTRACT DOCUMENTS FOR CITY OF MANISTIQUE MARINA RENOVATION PROJECT – PHASE II

## JULY 16, 2018

### Contractor shall list all addenda by number on the bid form to ensure conformity in the bid.

Drawings, Specifications and/or Proposals are herein amended, expanded and/or modified, as hereinafter described, and become a part of the Contract Documents with the same force and effect as if incorporated, therein, originally. Any contrary provisions contained, or referred to, in Drawings and/or Specifications, shall remain applicable unless overridden by this Addendum. Revised or contrary provisions herein shall not affect any other part of the Contract Documents and any deletions, additions, substitutions and/or revisions mentioned, shall include all labor, materials, methods, modifications, etc. required for complete performance of the work.

This Addendum No. 3 consists of 4 pages.

Information provided in this addendum supersedes any information provided on the same topic in previous addenda.

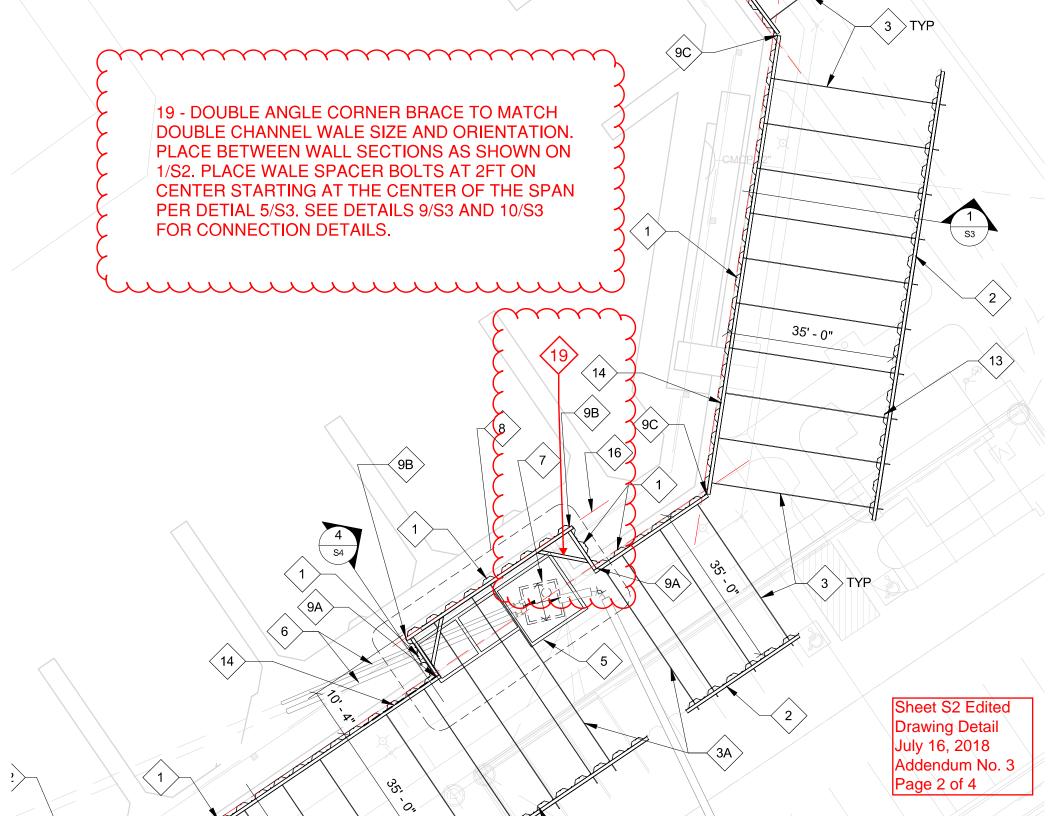
### **CLARIFICATIONS**

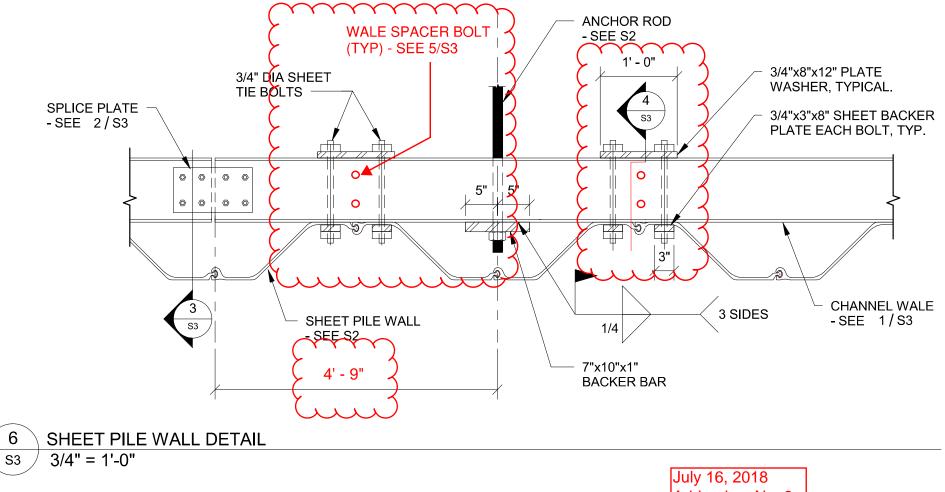
- 1. Maximum tie-rod spacing on the sheet pile wall is 9'-6".
- 2. Sheets are to be as called out in the Sheet S2 keynotes; a cold formed sheet is acceptable.

### PLAN SHEET CHANGES

These drawing details amend the original drawings and replaces the 2103 Marina Project (2103-S2) drawing provided in Addendum No. 2.

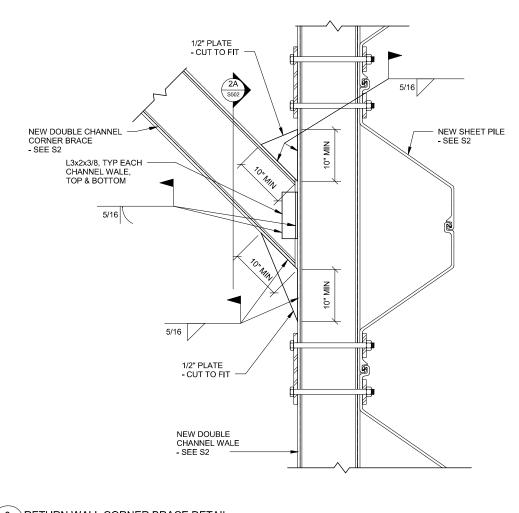
- 1. Plan Sheet S2: Edited drawing detail provided in bump-out area.
- 2. Plan Sheet S3: Revised Detail 6/S3 indicates wale spacer bolt and revised dimension.
- 3. Plan Sheet S3: New Detail 9/S3 Return Wall Corner Brace Detail.
- 4. Plan Sheet S3: New Detail 10/S3 Brace Connection Detail.

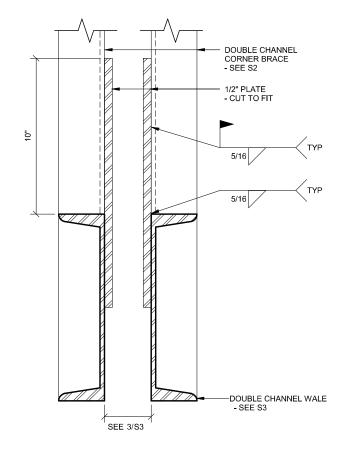




Addendum No. 3 Page 3 of 4

July 16, 2018 Addendum No. 3 Page 4 of 4







9 RETURN WALL CORNER BRACE DETAIL S3 1" = 1'-0"